## Survey Response Counts

## Section: Purpose and Direction

Question / Institution			Strongly Agree	Agree	Neutral	Disagree	Strongly	Not Applicable	Total
			%	%	%	%	Disagree %	%	%
1. In my school,	Olastan Ulak Oskasl	Average Score	42.63%	47.72%	7.54%	1.05%	0.53%	0.53%	100%
programs and services are available to help me	Clayton High School	4.29	42.63%	47.72%	7.54%	1.05%	0.53%	0.53%	100%
succeed.	т	otal	42.63%	47.72%	7.54%	1.05%	0.53%	0.53%	100%
2. In my school, the		Average Score	34.56%	50.18%	12.11%	1.93%	1.05%	0.18%	100%
purpose and expectations are clearly	Clayton High School	4.15	34.56%	50.18%	12.11%	1.93%	1.05%	0.18%	100%
explained to me and my family.	Total		34.56%	50.18%	12.11%	1.93%	1.05%	0.18%	100%
3. In my school, a high	Clayton High School	Average Score	64.39%	31.93%	2.81%	0.53%	0.35%	0%	100%
quality education is		4.59	64.39%	31.93%	2.81%	0.53%	0.35%	0%	100%
offered.	т	otal	64.39%	31.93%	2.81%	0.53%	0.35%	0%	100%
4. In my school, all		Average Score	20.7%	39.12%	27.19%	9.82%	2.81%	0.35%	100%
students are treated with	Clayton High School	3.64	20.7%	39.12%	27.19%	9.82%	2.81%	0.35%	100%
respect.	Total		20.7%	39.12%	27.19%	9.82%	2.81%	0.35%	100%
5. In my school, teachers		Average Score	24.21%	48.6%	21.75%	4.04%	1.05%	0.35%	100%
work together to improve student	Clayton High School	3.9	24.21%	48.6%	21.75%	4.04%	1.05%	0.35%	100%
learning.	Total		24.21%	48.6%	21.75%	4.04%	1.05%	0.35%	100%
	Total		37.3%	43.51%	14.28%	3.47%	1.16%	0.28%	100%

Section: Governance and Leadership

		Strongly Agree	Agree	Neutral	Disagree	Strongly	Not Applicable	Total	
Question / Institution			%	%	%	%	Disagree	%	%
					1	1	%		
6. In my school, rules are	Clayton High School	Average Score	22.61%	44.7%	18.9%	9.36%	4.24%	0.18%	100%
applied equally to all	Clayton High School	3.72	22.61%	44.7%	18.9%	9.36%	4.24%	0.18%	100%
students.	Total		22.61%	44.7%	18.9%	9.36%	4.24%	0.18%	100%
	Clayton High School	Average Score	12.01%	41.52%	33.57%	9.72%	3%	0.18%	100%
7. In my school, students treat adults with respect.		3.49	12.01%	41.52%	33.57%	9.72%	3%	0.18%	100%
	T	otal	12.01%	41.52%	33.57%	9.72%	3%	0.18%	100%
8. In my school, the	Clautan Hinh Cabaal	Average Score	39.4%	48.41%	9.54%	1.24%	0.88%	0.53%	100%
principal and teachers have high expectations of me.	Clayton High School	4.23	39.4%	48.41%	9.54%	1.24%	0.88%	0.53%	100%
	Total		39.4%	48.41%	9.54%	1.24%	0.88%	0.53%	100%
Total		24.68%	44.88%	20.67%	6.77%	2.71%	0.29%	100%	

# Section: Teaching and Assessing for Learning

			Strongly Agree	Agree	Neutral	Disagree	Strongly	Not Applicable	Total
Question / Institution			%	%	%	%	Disagree	%	%
			%						
9. My school gives me		Average Score	43.88%	48.74%	6.83%	0.18%	0.36%	0%	100%
multiple assessments to check my understanding	Clayton High School	4.36	43.88%	48.74%	6.83%	0.18%	0.36%	0%	100%
of what was taught.		otal	43.88%	48.74%	6.83%	0.18%	0.36%	0%	100%
10. My school provides	Clayton High School	Average Score	42.99%	48.74%	7.01%	1.08%	0.18%	0%	100%
me with challenging curriculum and learning		4.33	42.99%	48.74%	7.01%	1.08%	0.18%	0%	100%
experiences.	Total		42.99%	48.74%	7.01%	1.08%	0.18%	0%	100%
11. My school prepares	Clautan Llink Cabaal	Average Score	20.86%	44.96%	24.1%	7.01%	2.52%	0.54%	100%
me to deal with issues I	Clayton High School	3.73	20.86%	44.96%	24.1%	7.01%	2.52%	0.54%	100%
may face in the future.	Total		20.86%	44.96%	24.1%	7.01%	2.52%	0.54%	100%
	Clayton High School	Average Score	25.54%	49.28%	19.6%	4.68%	0.54%	0.36%	100%
12. My school motivates me to learn new things.		3.94	25.54%	49.28%	19.6%	4.68%	0.54%	0.36%	100%
me to learn new tillings.	Т	otal	25.54%	49.28%	19.6%	4.68%	0.54%	0.36%	100%

Question / Institution			Strongly Agree	Agree	Neutral	Disagree	Strongly	Not Applicable	Total
			%	%	%	%	Disagree %	<u>%</u>	%
13. My school offers		Average Score	21.76%	48.74%	23.02%	5.4%	0.9%	0.18%	100%
opportunities for my family to become	Clayton High School	3.85	21.76%	48.74%	23.02%	5.4%	0.9%	0.18%	100%
involved in school activities and my learning.	T	otal	21.76%	48.74%	23.02%	5.4%	0.9%	0.18%	100%
14. My school makes		Average Score	27.16%	41.55%	20.86%	7.91%	1.98%	0.54%	100%
sure there is at least one adult who knows me well	Clayton High School	3.82	27.16%	41.55%	20.86%	7.91%	1.98%	0.54%	100%
and shows interest in my education and future.			27.16%	41.55%	20.86%	7.91%	1.98%	0.54%	100%
15. My school provides		Average Score	28.06%	53.96%	14.21%	2.7%	0.54%	0.54%	100%
learning services for me according to my needs.	Clayton High School	4.05	28.06%	53.96%	14.21%	2.7%	0.54%	0.54%	100%
	Total		28.06%	53.96%	14.21%	2.7%	0.54%	0.54%	100%
16. All of my teachers	Clayton High School	Average Score	25.18%	53.06%	15.65%	5.04%	0.72%	0.36%	100%
use a variety of teaching methods and learning		3.96	25.18%	53.06%	15.65%	5.04%	0.72%	0.36%	100%
activities to help me develop the skills I will need to succeed.	Total		25.18%	53.06%	15.65%	5.04%	0.72%	0.36%	100%
17. All of my teachers	Clayton High School	Average Score	13.31%	32.55%	30.76%	17.99%	5.04%	0.36%	100%
change their teaching to		3.3	13.31%	32.55%	30.76%	17.99%	5.04%	0.36%	100%
meet my learning needs.	Г	otal	13.31%	32.55%	30.76%	17.99%	5.04%	0.36%	100%
18. All of my teachers		Average Score	27.34%	57.37%	13.31%	1.62%	0.18%	0.18%	100%
explain their expectations for learning	Clayton High School	4.1	27.34%	57.37%	13.31%	1.62%	0.18%	0.18%	100%
and behavior so I can be successful.	T	otal	27.34%	57.37%	13.31%	1.62%	0.18%	0.18%	100%
19. All of my teachers	Clautan Llink Cabaal	Average Score	39.57%	50.18%	7.19%	2.52%	0.36%	0.18%	100%
use tests, projects, presentations, and	Clayton High School	4.26	39.57%	50.18%	7.19%	2.52%	0.36%	0.18%	100%
portfolios to check my understanding of what was taught.	Total		39.57%	50.18%	7.19%	2.52%	0.36%	0.18%	100%
20. All of my teachers	Clayton High School	Average Score	28.42%	55.04%	12.59%	3.42%	0.36%	0.18%	100%
provide me with information about my		4.07	28.42%	55.04%	12.59%	3.42%	0.36%	0.18%	100%
learning and grades.	Т	otal	28.42%	55.04%	12.59%	3.42%	0.36%	0.18%	100%

Question Unstitution			Strongly Agree	Agree	Neutral	Disagree		Not Applicable	Total
Question / Institution			%	% % % Disagree %				%	%
21. All of my teachers	Clautan High Sahaal	Average Score	21.76%	43.17%	23.56%	9.53%	1.62%	0.36%	100%
keep my family informed of my academic	Clayton High School	3.73	21.76%	43.17%	23.56%	9.53%	1.62%	0.36%	100%
progress.	Total		21.76%	43.17%	23.56%	9.53%	1.62%	0.36%	100%
22. All of my teachers	Clayton High School	Average Score	25.9%	48.38%	17.63%	5.58%	2.34%	0.18%	100%
fairly grade and evaluate my work.		3.89	25.9%	48.38%	17.63%	5.58%	2.34%	0.18%	100%
	Total		25.9%	48.38%	17.63%	5.58%	2.34%	0.18%	100%
Total		27.98%	48.27%	16.88%	5.33%	1.26%	0.28%	100%	

# Section: Resources and Support Systems

Question / Institution			Strongly Agree	Agree	Neutral	Disagree	Strongly	Not Applicable	Total
Question / Institution			% %		%	%	Disagree %	%	%
23. In my school, the		Average Score	42.52%	43.42%	9.55%	3.06%	0.9%	0.54%	100%
building and grounds are safe, clean, and	Clayton High School	4.22	42.52%	43.42%	9.55%	3.06%	0.9%	0.54%	100%
provide a healthy place for learning.	т	otal	42.52%	43.42%	9.55%	3.06%	0.9%	0.54%	100%
24. In my school,	Clautan Uinh Cabaal	Average Score	14.95%	38.38%	29.73%	13.51%	3.06%	0.36%	100%
students respect the	Clayton High School	3.48	14.95%	38.38%	29.73%	13.51%	3.06%	0.36%	100%
property of others.	Total		14.95%	38.38%	29.73%	13.51%	3.06%	0.36%	100%
25. In my school, a	Clayton High School	Average Score	40.54%	51.71%	6.31%	0.9%	0.36%	0.18%	100%
variety of resources are available to help me		4.31	40.54%	51.71%	6.31%	0.9%	0.36%	0.18%	100%
succeed (e.g., teaching staff, technology, media center).	Total		40.54%	51.71%	6.31%	0.9%	0.36%	0.18%	100%
26. In my school,	Clautan Hink Cakeal	Average Score	52.61%	40.18%	5.77%	1.08%	0.36%	0%	100%
computers are up-to- date and used by teachers to help me learn.	Clayton High School	4.44	52.61%	40.18%	5.77%	1.08%	0.36%	0%	100%
	Total		52.61%	40.18%	5.77%	1.08%	0.36%	0%	100%

			Strongly Agree	Agree	Neutral	Disagree	Strongly	Not Applicable	Total
Question / Institution			%	%	%	%	Disagree	%	%
							%		
27. In my school,	Clautan Llink Cakeal	Average Score	15.5%	36.58%	29.37%	12.79%	5.23%	0.54%	100%
students help each other even if they are not	Clayton High School	3.43	15.5%	36.58%	29.37%	12.79%	5.23%	0.54%	100%
friends.	Total		15.5%	36.58%	29.37%	12.79%	5.23%	0.54%	100%
28. In my school, I can	Clayton High School	Average Score	42.52%	47.93%	7.21%	1.62%	0.54%	0.18%	100%
participate in activities		4.3	42.52%	47.93%	7.21%	1.62%	0.54%	0.18%	100%
that interest me.	Total		42.52%	47.93%	7.21%	1.62%	0.54%	0.18%	100%
29. In my school, I have	Clautan High Cabaal	Average Score	41.44%	48.29%	8.47%	0.9%	0.72%	0.18%	100%
access to counseling, career planning, and	Clayton High School	4.28	41.44%	48.29%	8.47%	0.9%	0.72%	0.18%	100%
other programs to help me in school.	Total		41.44%	48.29%	8.47%	0.9%	0.72%	0.18%	100%
	Total		35.73%	43.78%	13.77%	4.84%	1.6%	0.28%	100%

# Section: Using Results for Continuous Improvement

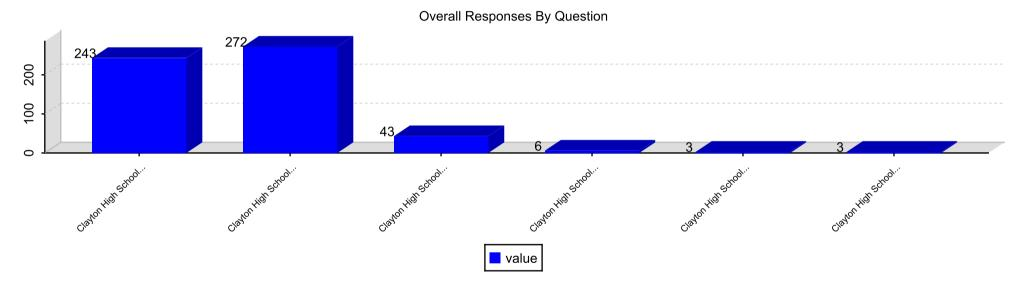
			Strongly Agree	Agree	Neutral	Disagree	Strongly	Not Applicable	Total
Question / Institution			%	%	%	%	Disagree	%	%
			J				%		
30. My school shares		Average Score	25.59%	47.73%	19.96%	5.44%	0.73%	0.54%	100%
information about school success with my	Clayton High School	3.9	25.59%	47.73%	19.96%	5.44%	0.73%	0.54%	100%
family and community members.	Total		25.59%	47.73%	19.96%	5.44%	0.73%	0.54%	100%
31. My school considers	Clayton High School	Average Score	19.78%	41.38%	21.78%	11.98%	3.99%	1.09%	100%
students' opinions when planning ways to		3.58	19.78%	41.38%	21.78%	11.98%	3.99%	1.09%	100%
improve the school.	Total		19.78%	41.38%	21.78%	11.98%	3.99%	1.09%	100%
32. My school prepares	Clayton High Sahaal	Average Score	28.49%	55.17%	12.52%	2.18%	0.73%	0.91%	100%
me for success in the	Clayton High School	4.06	28.49%	55.17%	12.52%	2.18%	0.73%	0.91%	100%
next school year.	Total		28.49%	55.17%	12.52%	2.18%	0.73%	0.91%	100%
Total		24.62%	48.09%	18.09%	6.53%	1.81%	0.85%	100%	

### **Responses By Section and Question**

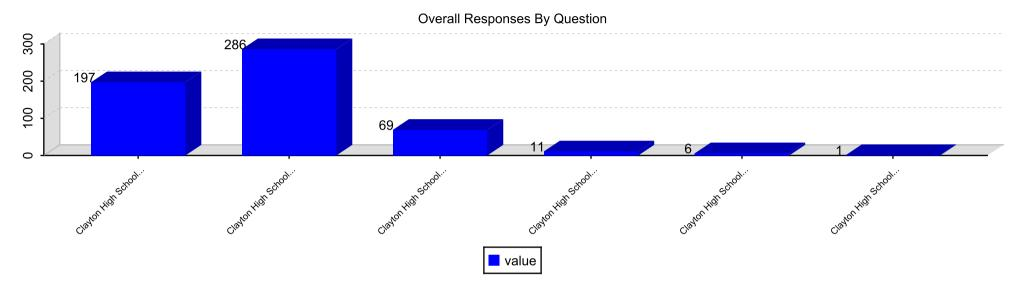
Section: Purpose and Direction

### **Responses By Question**

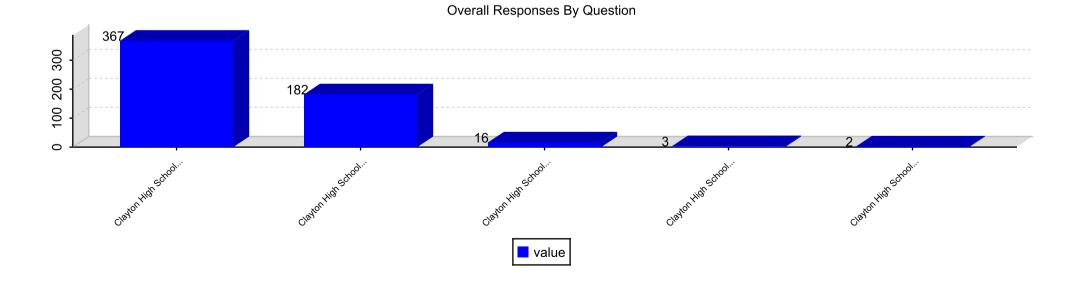
Question 1. In my school, programs and services are available to help me succeed.



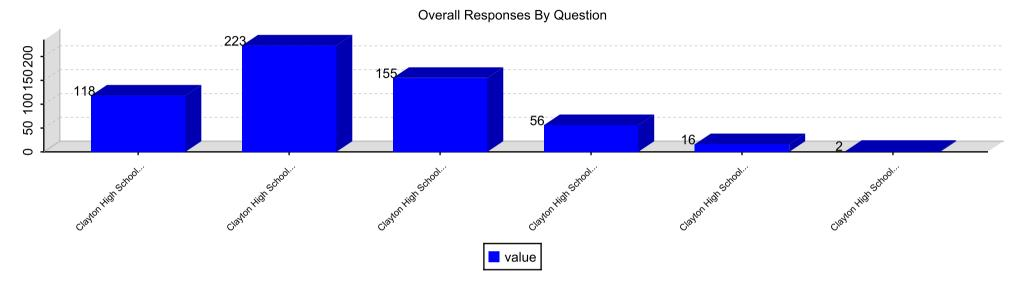
Question 2. In my school, the purpose and expectations are clearly explained to me and my family.



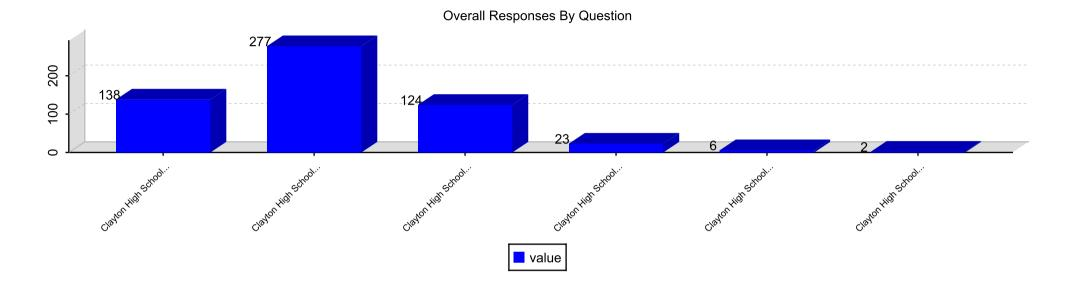
Question 3. In my school, a high quality education is offered.



Question 4. In my school, all students are treated with respect.



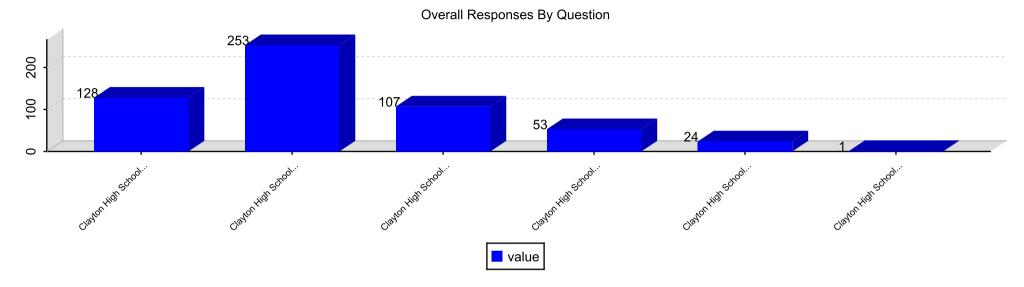
Question 5. In my school, teachers work together to improve student learning.



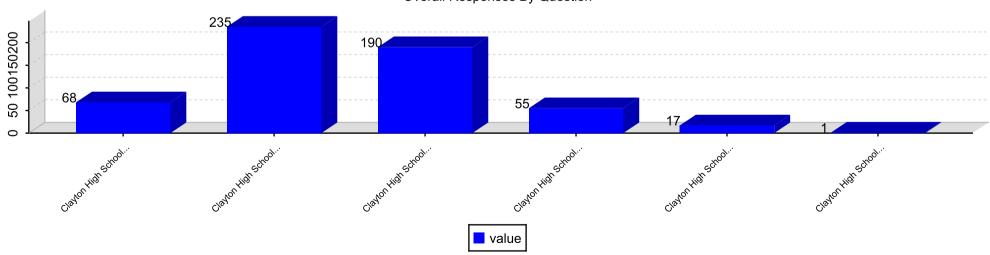
Section: Governance and Leadership

### **Responses By Question**

Question 6. In my school, rules are applied equally to all students.

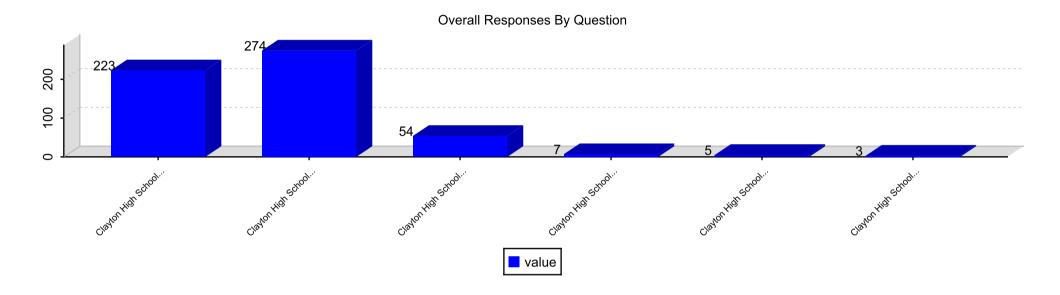


Question 7. In my school, students treat adults with respect.



Overall Responses By Question

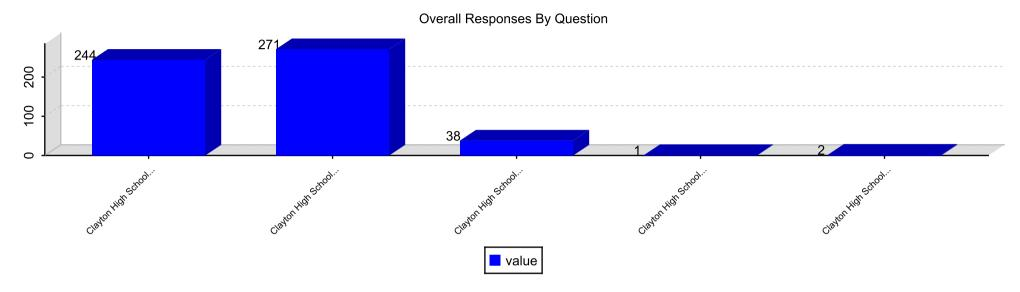
Question 8. In my school, the principal and teachers have high expectations of me.



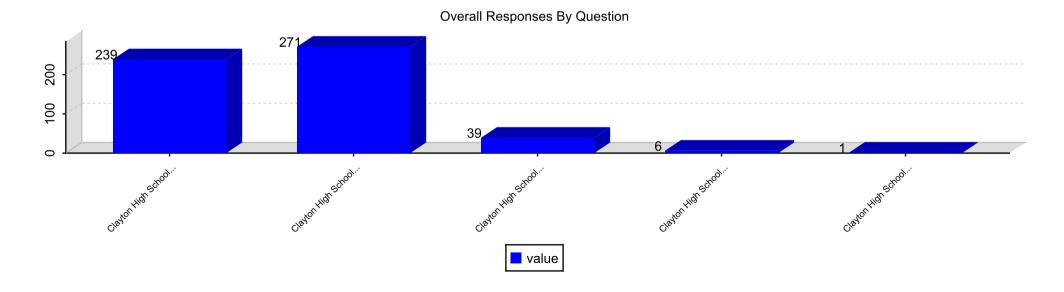
Section: Teaching and Assessing for Learning

#### **Responses By Question**

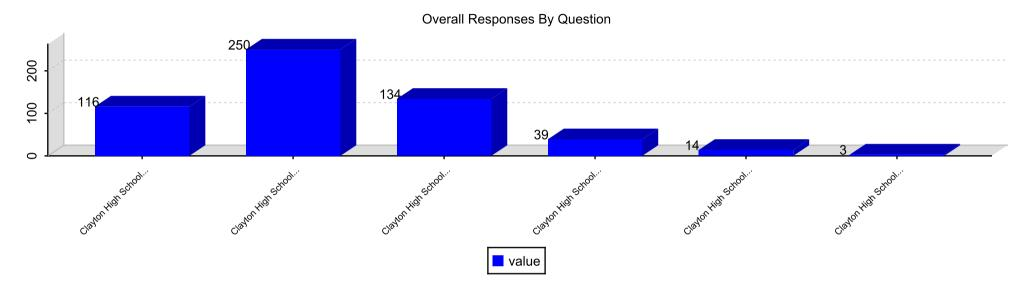
Question 9. My school gives me multiple assessments to check my understanding of what was taught.



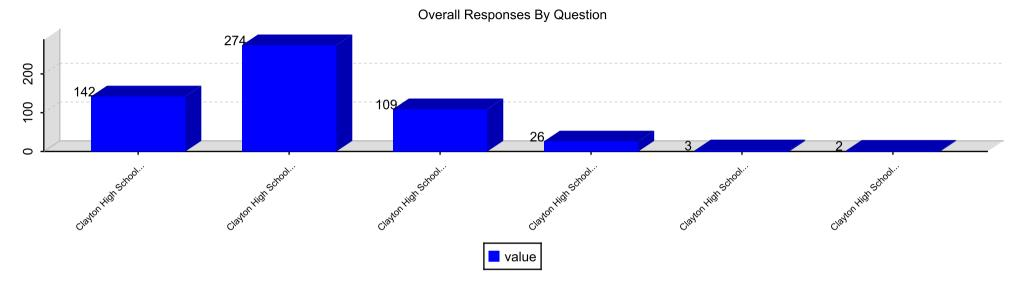
Question 10. My school provides me with challenging curriculum and learning experiences.



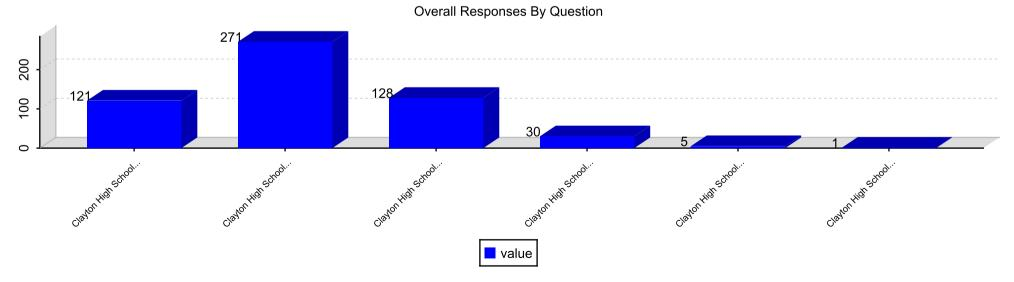
Question 11. My school prepares me to deal with issues I may face in the future.



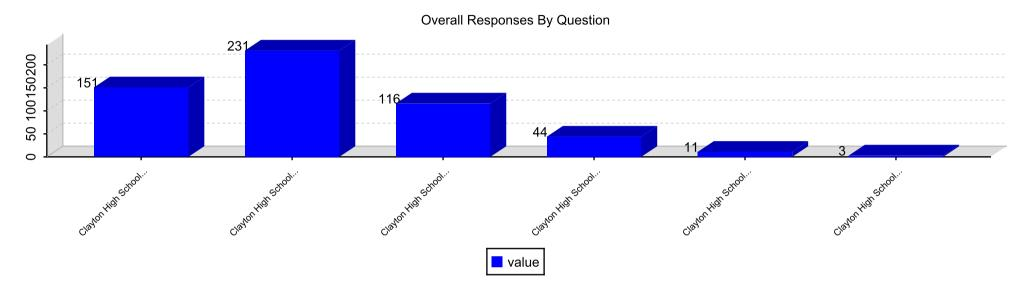
Question 12. My school motivates me to learn new things.



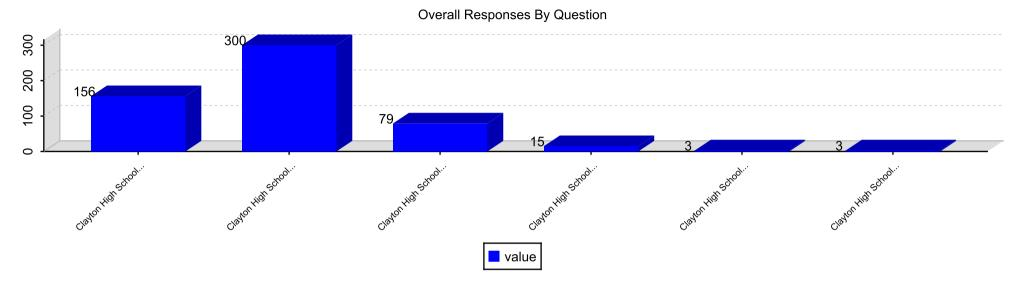
Question 13. My school offers opportunities for my family to become involved in school activities and my learning.



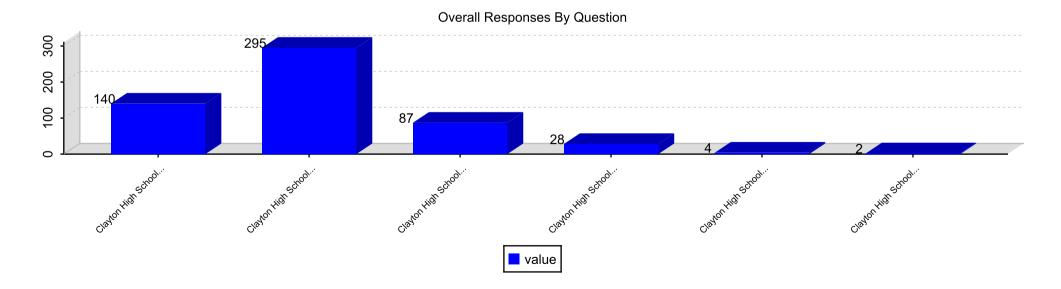
Question 14. My school makes sure there is at least one adult who knows me well and shows interest in my education and future.



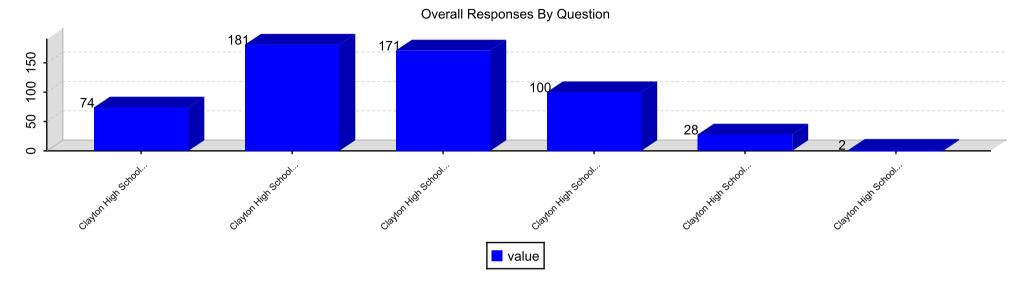
Question 15. My school provides learning services for me according to my needs.



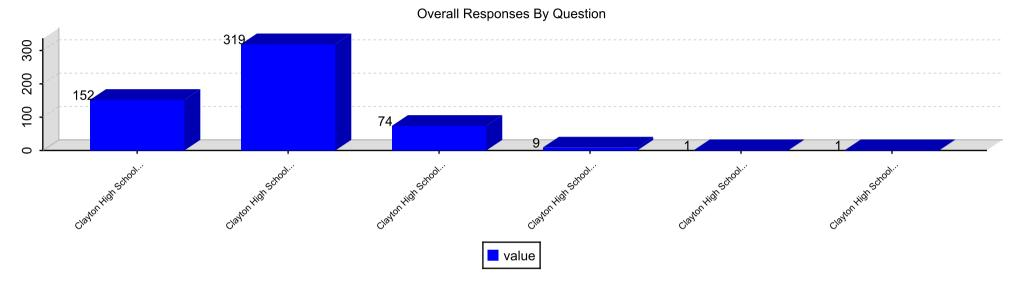
Question 16. All of my teachers use a variety of teaching methods and learning activities to help me develop the skills I will need to succeed.



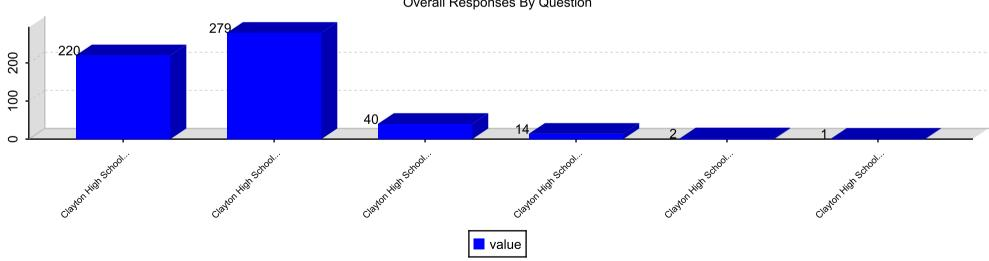
Question 17. All of my teachers change their teaching to meet my learning needs.



Question 18. All of my teachers explain their expectations for learning and behavior so I can be successful.

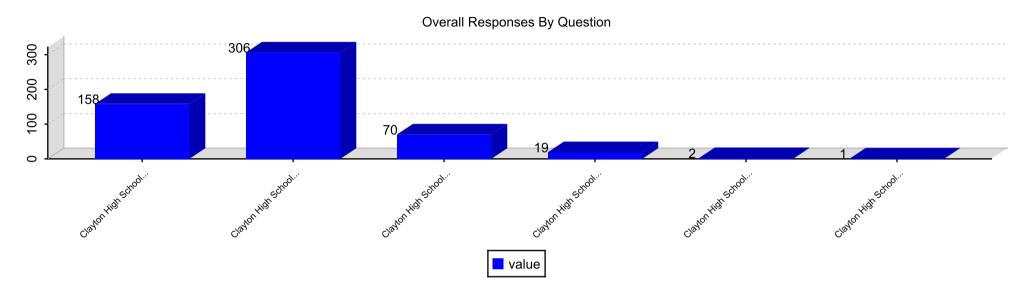


Question 19. All of my teachers use tests, projects, presentations, and portfolios to check my understanding of what was taught.

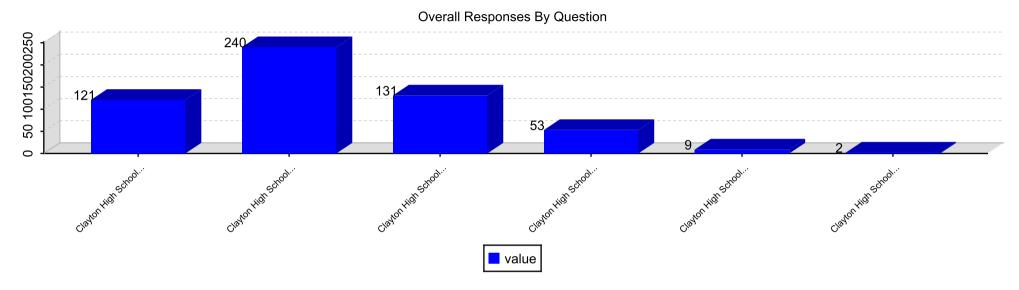


**Overall Responses By Question** 

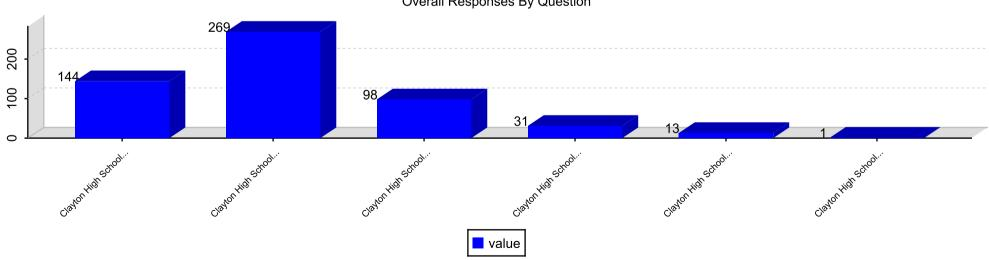
Question 20. All of my teachers provide me with information about my learning and grades.



Question 21. All of my teachers keep my family informed of my academic progress.



Question 22. All of my teachers fairly grade and evaluate my work.

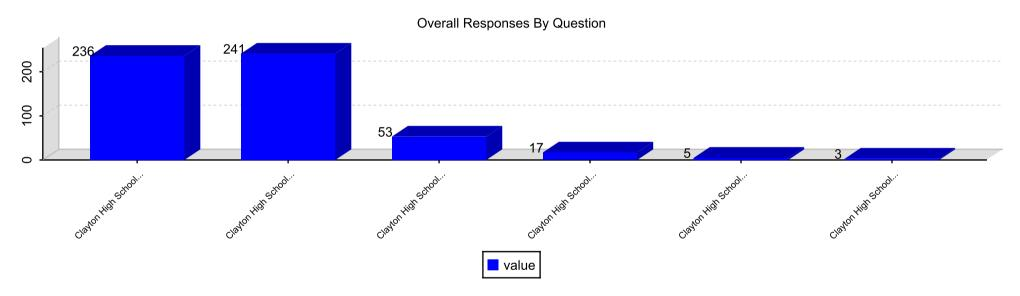


Overall Responses By Question

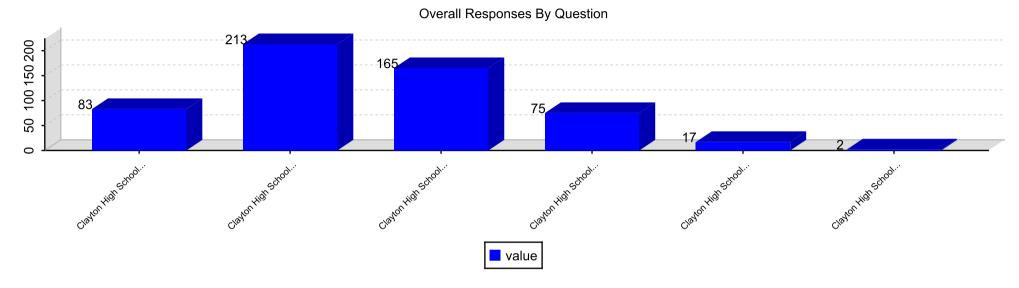
Section: Resources and Support Systems

#### **Responses By Question**

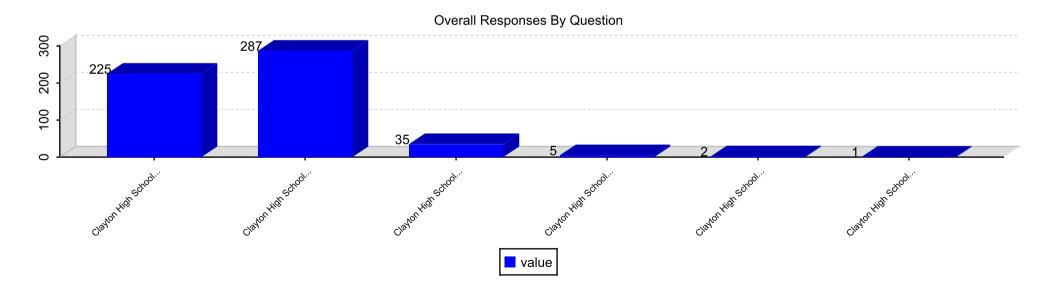
Question 23. In my school, the building and grounds are safe, clean, and provide a healthy place for learning.



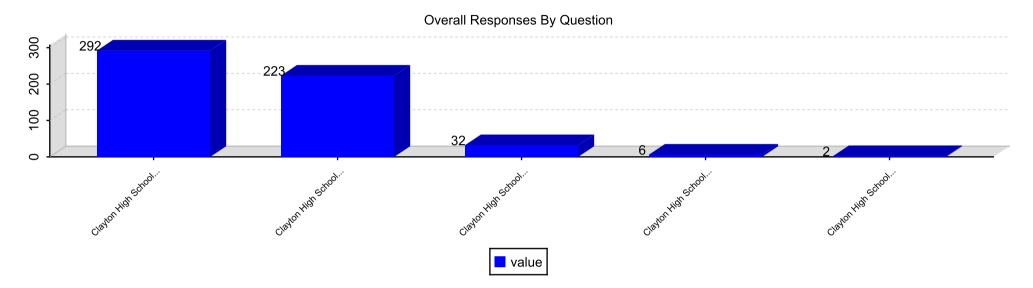
Question 24. In my school, students respect the property of others.



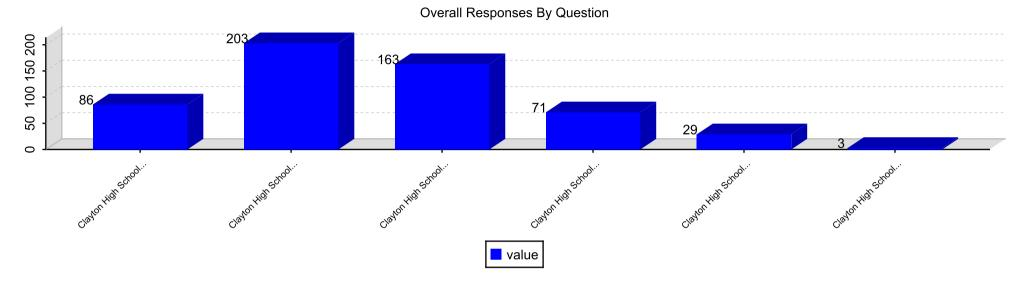
Question 25. In my school, a variety of resources are available to help me succeed (e.g., teaching staff, technology, media center).



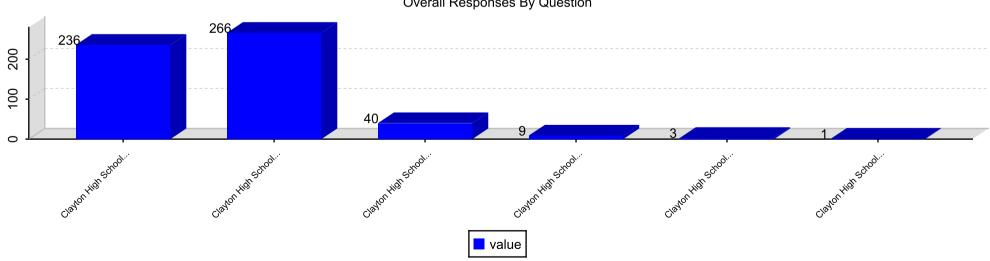
Question 26. In my school, computers are up-to-date and used by teachers to help me learn.



Question 27. In my school, students help each other even if they are not friends.

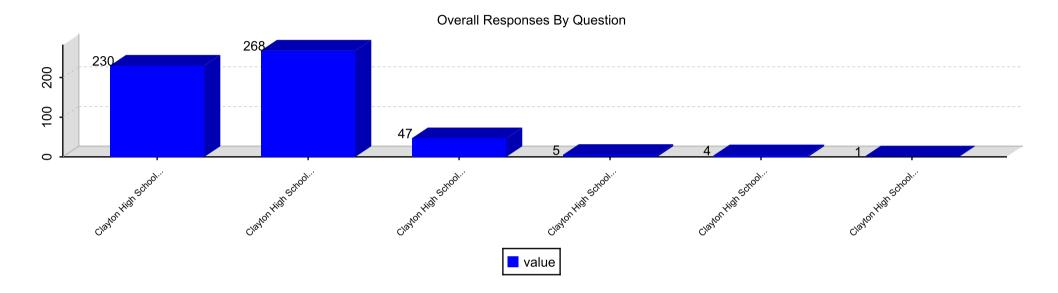


Question 28. In my school, I can participate in activities that interest me.



**Overall Responses By Question** 

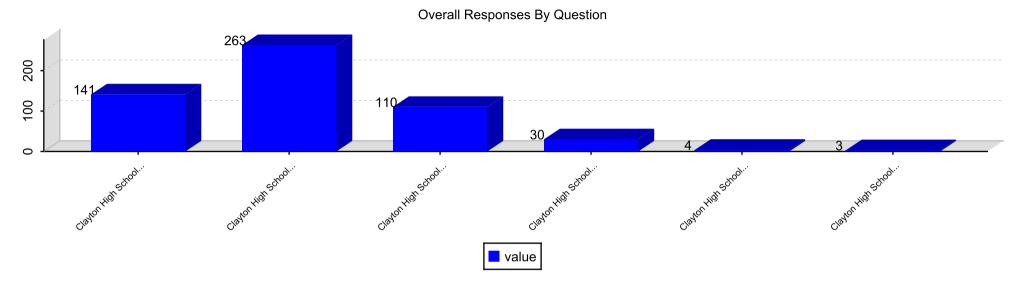
Question 29. In my school, I have access to counseling, career planning, and other programs to help me in school.



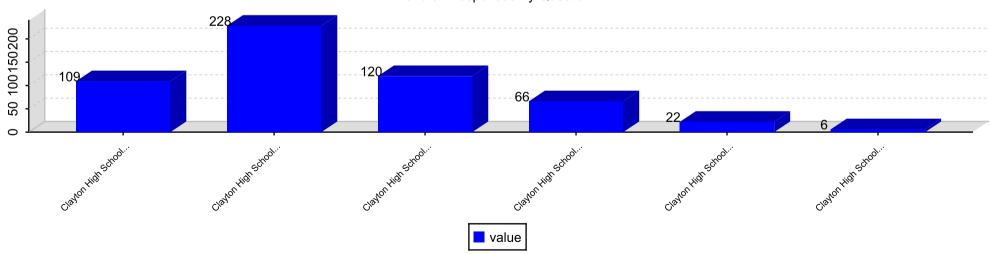
Section: Using Results for Continuous Improvement

#### **Responses By Question**

Question 30. My school shares information about school success with my family and community members.



Question 31. My school considers students' opinions when planning ways to improve the school.



Overall Responses By Question

Question 32. My school prepares me for success in the next school year.

